Window1 Website Ref:

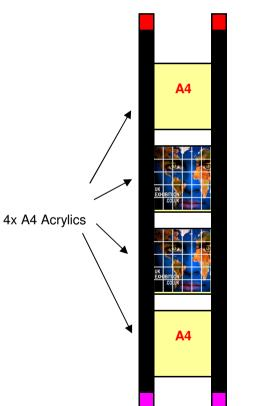
4 x 4A Acrylics

2 *x* Cables, 4M lengths **16** *x* Single Grippers **0** x Double Grippers

2 x Top & Bottom Holders

Index

- Page 1 Parts to options & images
- Page 2 Fitting Instructions



Width 27cms



4 N	letre Cable
	-
P	All kits come vith a
stand	ard cable length of 4m

Connected Gripper





Single Gripper





Landscape - Completed



Drawing:

1 We have created a crude drawing of the actual assembled unit

- 2 Cables supplied at 4M Just cut to desired length
- 3 Listed as guick orders in either A4 Portrait or Landscape Acrylics
- 4 Page 1 reveals a single column remaining pages reveals larger displays

Need help?

- 1 We understand that clients may want a different set up
- 2 Please do not hesitate in calling us as we can help you with a perfect design
- 3 Tel: 0845 1080047 or 01244 371443

Fitting Instructions - Step 1

- 1 Decide where your display will start (We would advise working left to right)
- 2 Attach one of the top connectors to your top windowsill or ceiling (comes in 2x parts) connect the smaller section
- 3 Warning = Top connectors supports all the weight so, ensure a secure fitting, use your own unique screws if necessary!
- 4 Thread supplied cable through the second section and screw bass connector tightly to the cable, screw this to the top connector

Fitting Instructions - Step 2

- 1 When deciding the location of the next cable
- 2 We would recommend that you lay the acrylic on the floor and attach the required grippers to it
- 3 Once you have them attached measure the gap between the gripper cable holding section on both grippers (left & right)
- 4 You now have the correct measurement!
- 5 Now connect cable two to the top windowsill or ceiling
- 6 At this point you should have two cables hanging and single and double grippers attached

Fitting Instructions - Step 3

Pending how many columns you are adding - be they a seamless run or individual columns Individual Columns - Repeat the above exercise however; make sure you add the required gaps between the displays Seamless Columns - Do not forget that the double grippers are wider than the single grippers - you must allow for this!

Fitting Instructions - Step 4

- 1 Acrylics Decide where the first acrylic wants to be attached
- 2 Now move the grippers to the required location, secure to the cable then, secure to the acrylic
- 3 At this point your acrylic should be attached in four corners and onto two cables
- 4 Repeat this process left to right ensuring acrylics are level all the way across the display
- 5 2nd row we recommend a gap between acrylics of 5cms
- 6 Repeat this process for the 2nd row and keep repeating for all desired / ordered rows

Fitting Instructions - Step 5

- 1 Bottom connector, plumb the cable and mark on the required connection area, now secure smaller section with a screw
- 2 Once completed re-attach the top section
- 3 This is spring loaded hang the cable flush with the floor then, cut to desired length then, insert into the bottom section
- 4 If the cable is still loose, re-cut the cable TAKE YOUR TIME and re-try
- 5 Big warning If you rush the cable cutting and cut it to short you are buggered, so, take your time DO NOT RUSH



Window2 Website Ref:

- 8 x 4A Acrylics
- **3** *x* Cables, 4M lengths
- **16** *x* Single Grippers
- 8 x Double Grippers
- **3** *x* Top & Bottom Holders

A 4	A 4
A 4	UK Externion COLIX
UK CONV	A 4
A 4	A 4

Website Ref: Window3

- **12** *x* 4A Acrylics
- 4 x Cables, 4M lengths
- **16** *x Single Grippers*
- **16** *x* Double Grippers
- 4 x Top & Bottom Holders

A4 **A**4 **A**4 **A**4 **A**4 **A**4 o nk e e e **A**4 **A4 A**4

Website Ref: Window4

A4

A4

CONK SE

A4

- **16** *x* 4A Acrylics
- 5 x Cables, 4M lengths
- **16** *x* Single Grippers

A4

CO NK

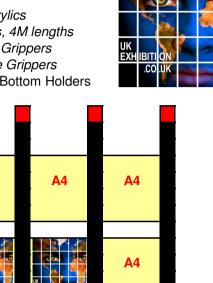
A4

A4

A4

A4

- **24** *x* Double Grippers
- **5** *x* Top & Bottom Holders



'co'nk 📄 📂 🛫

A4

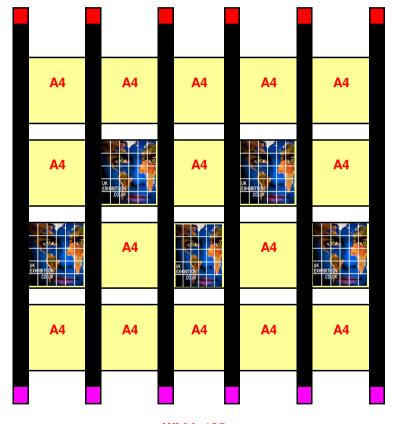
	99 8		-	1	F
C.	R		5		Ś
	and a	Res.		4	
UK EXH	IBITI	ON		-	(j ^e r
	.CO	.UK	CC ON ALL		

Width 54cms

Width 81cms

Width 108cms

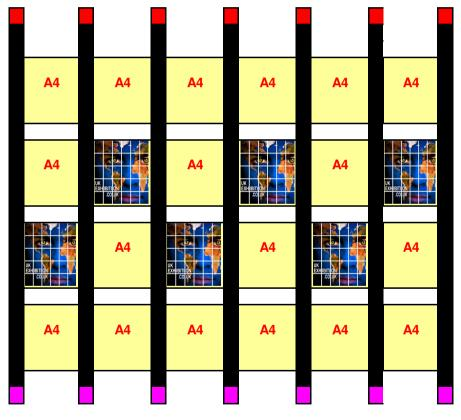
- **20** *x* 4A Acrylics
- 6 x Cables, 4M lengths
- **16** *x* Single Grippers
- 32 x Double Grippers
- 6 x Top & Bottom Holders



Website Ref: Window6

- 24 x 4A Acrylics
- 7 x Cables, 4M lengths
- **16** *x* Single Grippers **40** *x* Double Grippers
- **7** *x* Top & Bottom Holders

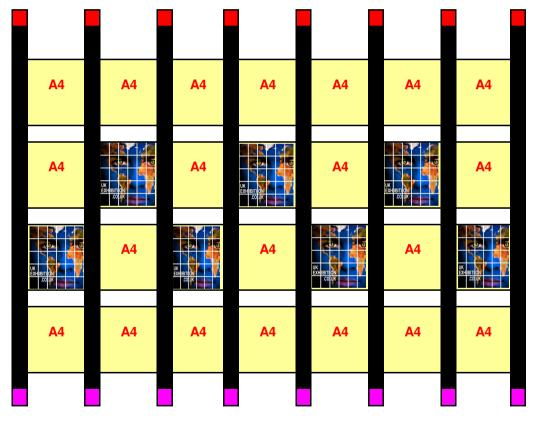




Width 163cms

Width 135cms

- 28 x 4A Acrylics
- 8 x Cables, 4M lengths
- **16** *x* Single Grippers
- 48 x Double Grippers
- 8 x Top & Bottom Holders





Options

All shown options are examples of what will be supplied with each listed option and price on our website

However

We understand that clients may want a different set up

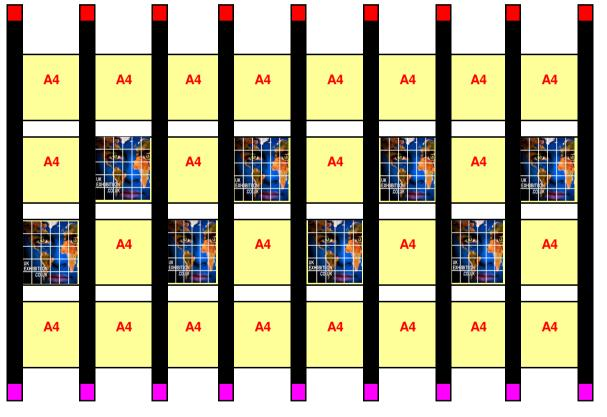
IF this is the case

Please do not hesitate in calling us as we can design the perfect system to reflect your own business needs

Tel: 0845 1080047 or 01244 371443

Width 190cms

- **32** *x* 4A Acrylics
- **9** *x* Cables, 4M lengths
- **16** *x* Single Grippers
- 56 x Double Grippers
- 9 x Top & Bottom Holders





Options

All shown options are examples of what will be supplied with each listed option and price on our website

However

We understand that clients may want a different set up

IF this is the case

Please do not hesitate in calling us as we can design the perfect system to reflect your own business needs

Tel: 0845 1080047 or 01244 371443

Width 217cms

- **36** *x* 4A Acrylics
- **10** *x* Cables, 4M lengths
- 16 x Single Grippers64 x Double Grippers
- **10** *x* Top & Bottom Holders

A 4	A 4	A 4	A 4					
UK COUR	A4		Α4		A 4	ик 23 - 20 100 рк 100 рк	A4	UK 29. colum
A4		A 4		A4	UKA BILI (MARINA GOUK	A 4		A 4
A 4	A 4	A 4	A4	A 4	A 4	A 4	A4	A 4

Width 244cms



- **40** *x* 4A Acrylics
- **11** *x* Cables, 4M lengths
- 16 x Single Grippers72 x Double Grippers
- **11** *x* Top & Bottom Holders



A 4	A4	A 4	A 4	A 4	A 4	A 4	A 4	A 4	A 4
	Α4		A4	EXHIBIT ON	A4		A4		A 4
A 4	UK BUT ON	A 4	UK EXHIBITION COUR	Α4		A4	UK BITI N CO IK	A4	
A 4	A4	A 4	A4	A4	A4	A 4	A4	A4	A 4

Width 271cms

Website Re	: Window11 Website Ref: Window12									2	
12 16 80	x 4A Acrylic x Cables, 4 x Single Gri x Double Gi x Top & Bot	M lengths ippers rippers	rs 48 x 4A Acrylics 13 x Cables, 4M length 16 x Single Grippers 88 x Double Grippers 13 x Top & Bottom Ho								A lengths opers ippers
A 4	A 4	A4	A 4	A 4	A 4	A4	A 4	A4	A 4	A 4	A 4
	A 4	CC IK	A4		A 4		A4		A4		EKHISTI ON
A 4		A4		A 4		A4		A4		A 4	A 4
A 4	A4	A4	A 4	A 4	A 4	A 4	A 4	A 4	A 4	A 4	A4

Width 298cms

Width 325cms